

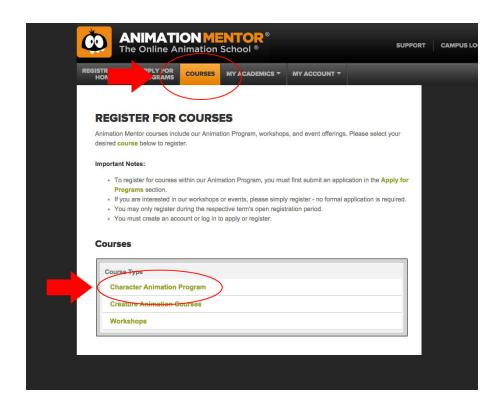
Watch the Video on How to Register



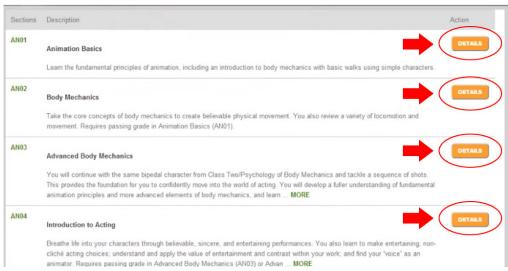
Follow the Instructions Below

Step 1: Go to the Registration Portal

- Select "Courses in the top navigation bar
- Choose "Character Animation Program" under "Course Type"
- Click "Details" to the class you are about to take

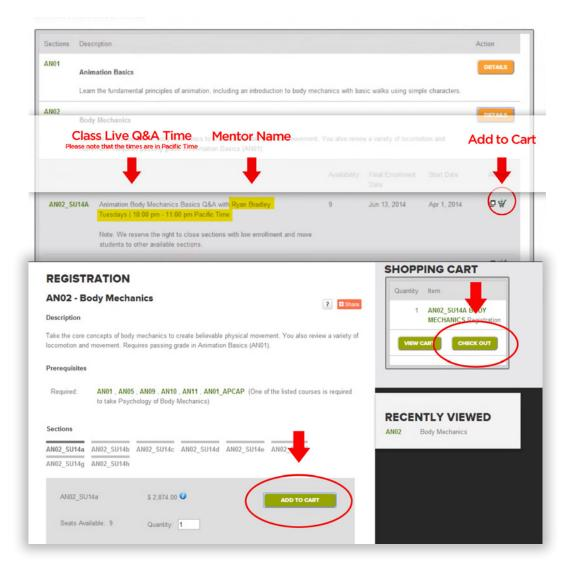


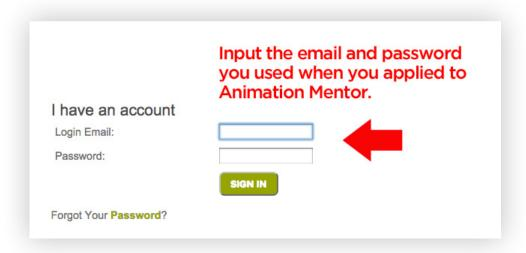
Character Animation Program



Step 2: Select the Section, Mentor, and Time You Want to Take

- You will see a selection of mentors and class times
- Select the shopping cart icon next to your mentor and class Live Q&A time choice
 Please note that all times are in Pacific Time
- · Click "Add to Cart"

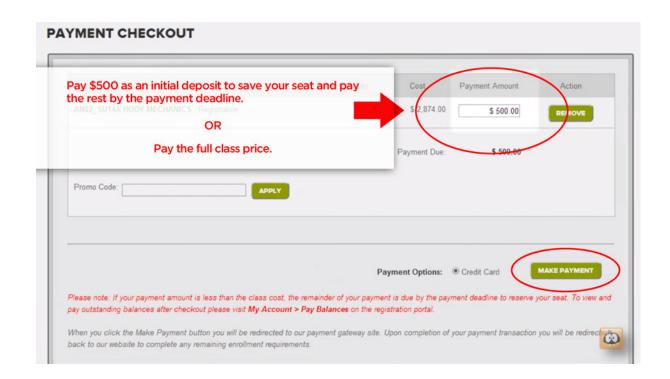


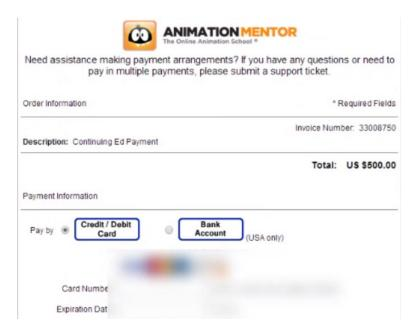


Step 3: Pay for Your Class

Once you've selected your section, you can either pay in full or put down a \$500 deposit to save your seat and pay the rest by the payment due date.

- Enter the amount you want to pay
- Enter Your Credit Card Information
- Select Complete Transaction!
 - *Note your registration will not process without clicking "Complete Transaction"





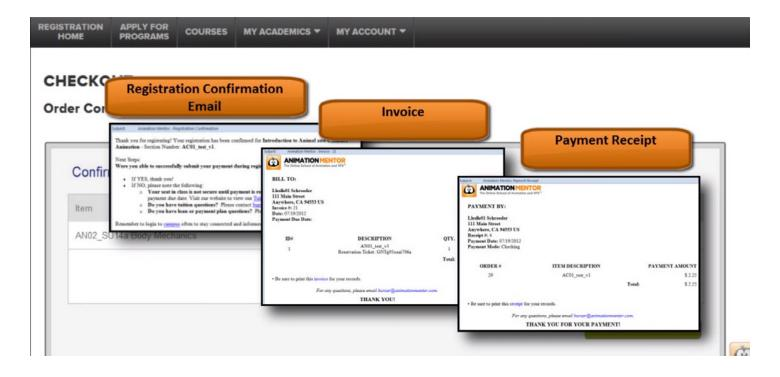
Enter Your Credit Card Information



You must click the "Complete Transaction" button to process your registration.

Step 4: Get Confirmation

• You will recieve, a confirmation, an invoice, and a receipt through email.



Step 5: Take Advantage of Animation Mentor's Interest Free Payment Plans

• Once you've registered for your class, you have the option to take advantage of our interest free payment plans. Payment plans allow students to distribute the \$2,499 USD tuition into 2, 3, or 4 flexible payments throughout the term. Learn More.

Yay! You did it!

Now you are ready to go to start your first class!

Register Today!

Please note that registration is not always open. Registration typically opens 8 weeks prior to the term start date.

Register for your next class today at registration.animationmentor.com or contact us directly:

1-877-326-4628

Admissions@animationmentor.com